

for Materials and Life Sciences



The new standard in microscopy



TopLevel

zoom microscopes

Euromex NexiusZoom stereo microscopes enable you to observe your specimen with the highest precision in three dimensional imaging

These high quality stereo microscopes are perfect for analyzing all kinds of material surfaces and for preparing biological samples



FEATURES

- 1 | Trinocular port for camera (optional)
- 2 | Binocular and trinocular heads with WF 10x/22 mm or -23 mm eyepieces
- 3 Zoom ratio 1: 6.7x or 1: 8.4x
- 4 6.7x to 45x or 6.5x to 55x standard magnification
- 5 Configurations from 2 to 220x magnification

- 6 3 W LED illumination
- 7 | Long working distance
- 8 | Various ergonomic stands
- 9 3 W LED illumination
- **10** | ESD safe coating (optional)

@euromex

NexiusZoom

standard & EVO

Designed to be superior in accuracy and color reproduction. Furthermore, the highest possible resolution is reached with virtually no aberrations. Multilayer optical coatings ensure minimal light absorption and crisp images in every contrast method. Experience in ergonomics has resulted in microscopes allowing long working sessions without fatigue

Using additional lenses and objectives, magnifications from 2 up to 220 times can be achieved

NexiusZoom EVO

EYEPIECES

Extended Wide Field HWF 10x eyepieces with 22 mm field of view and adjustable diopter on both eyepieces

HEAD

- Binocular or trinocular heads with 45° inclined tubes
- Both eyepieces have ± 5 diopter adjustments

NexiusZoom

• The interpupillary distance is adjustable between 54 and 75 mm

OBJECTIVE

- Zoom 1:6.7 objective for 6.7x to 45x magnifications
- Field of view from 35 to 4.2 mm
- Working distance of 110 mm
- Auxiliary lenses 0.3x, 0.4x, 0.5x, 0.75x, 1.5x and 2.0x are available
- Standard microscope magnification from 6.7x to 45x
- Configurations from 2x to 180x magnification

All optics are anti-fungus treated and anti-reflection coated for maximum light throughput

EYEPIECES

Extended Wide Field HWF 10x eyepieces with 23 mm field of view and adjustable diopter on both eyepieces

HEAD

- Binocular or trinocular heads are with 45° inclined tubes
- Both eyepieces have ± 5 diopter adjustments
- The interpupillary distance is adjustable between 54 and 75 mm

OBJECTIVE

- Zoom 1:8.4 objective for 6.5x to 55x magnifications
- Field of view from 33 to 4.9 mm
- Working distance of 110 mm
- Additional lenses 0.3x, 0.4x, 0.5x, 0.75x, 1.5x and 2.0x are available
- Standard microscope magnification from 6.5x to 55x
- Configurations from 2x to 220x magnification

All optics are anti-fungus treated and anti-reflection coated for maximum light throughput

The newly optimized Greenough Optical System offers more depth of focus without compromising on low distortion and color aberration



ESD

Electrostatic discharge (ESD) is the unwanted sudden flow of electricity between two electrically charged objects. ESD can cause a range of harmful effects as well as permanent damage to solid state electronic components

To solve this Euromex has introduced electrostatic protected microscopes in the NexiusZoom range. Special electrostatic dissipative paint eliminating harmful electrostatic discharges makes the microscope suitable for all static-sensitive environments. Ideal for all kinds of industry, inspection and assembly applications

ESD SAFE MICROSCOPES

Electrostatic protected microscopes for all kinds of industry, inspection and assembly applications





NZ.1903-P-ESD



for gemology





STAND

Ergonomic stand with 0 to 45° backwards tilting arm, including 76 mm head holder, suitable for darkfield and brightfield. Built-in 100-240 V power supply

STAGE

Flat darkfield stage with clamp object holder, iris diaphragm and incident illumination. Clamp object holder can be placed on left or right side

ILLUMINATION

The gemology models are available with two stands. Both are equipped with intensity adjustable 30 W halogen transmitted illumination towards the specimen at oblique angles. This enables the examination of specimen in perfect darkfield conditions. The incident illuminations are either intensity adjustable 1 W LED or a 7 W fluorescent illumination for brightfield contrast







the adjustable iris enables easy light and contrast control

stands

The NexiusZoom stereo microscopes are supplied with a large choice of objectives and stands. Long working distances enable working comfortably under the microscope. Ideal for education, laboratories and industry

The NexiusZoom stands can be combined with both NexiusZoom and NexiusZoom EVO binocular and trinocular heads. Choose your system from the precombined sets or combine a microscope head with the stand of your choice



S stand (4)

Ergonomic flat rack and pinion stand, including incident and transmitted 3 W LED illumination, built-in 100-240 V power supply. Both illumination intensities can be adjusted separately. Maximum object height 58 mm. Including 76 mm head holder

NZ.9010

PG stand (5)

Ergonomic pillar stand including two incident LED illuminations with selfsustaining Goosenecks and one transmitted 3 W LED illumination. Built-in 100-240 V power supply. Maximum object height 148 mm. Including 76 mm head holder

NZ.9018

P stand (1)

Ergonomic flat pillar stand, including incident and transmitted 3 W LED illumination, built-in 100-240 V power supply. Both illumination intensities can be adjusted separately. Maximum object height 148 mm. Including 76 mm head holder NZ.9015

M stand (2)

Ergonomic pillar stand with rotating mirror for oblique darkfield illumination. Especially developed for embryo collection and transfer. 3 W LED, built-in 100-240 V power supply, both illumination intensities can be adjusted separately. Maximum object height 148 mm. Including 76 mm head holder

NZ.9042

U stand ③

Universal single-arm stand for free observation of (large) objects. Mounted on a heavy base for maximum stability. Supplied without illumination. However, a wide range of illumination systems is available. Maximum object height 213 mm. Needs NZ.9095 head holder

NZ.9020





stands

B stand 6

Universal double-arm stand for free observation of (large) objects.

-For working comfortably under the microscope. Mounted on a heavy base for maximum stability. Guided double arm that allows titling of the head. Supplied without illumination. However, a wide range of illumination systems is available. Maximum object height 213 mm. Needs NZ.9095 head holder

NZ.9030

BC stand (7)

Identical to the B stand but with a table-clamp mount. Needs NZ.9095 head holder

NZ.9032

AP stand (8)

Articulated stand for free observation of (large) objects. For working comfortably under the microscope. Mounted on a heavy base for maximum stability. Flexible jointed arm for maximum flexibility. Supplied without illumination. However, a wide range of illumination systems is available. Maximum object height 185 mm. Needs NZ.9095 head holder

NZ.9027

A stand (9)



Basic stand with illumination (10)

Large 320 x 285 mm pillar stand including adjustable transmitted 3 W LED illumination and 76 mm head holder. Built-in 100-240 V power supply. Including 76 mm head holder

NZ.9005

Basic stand (11)

Large 320 x 285 mm pillar stand without illumination. Including 76mm head holder.

NZ.9000

GEML stand (12)

Specialized backwards tilting stand for gemology applications. Offers 30 W halogen transmitted illumination towards gems and stones at oblique angles in perfect darkfield and brightfield conditions. With stone holding tweezers and built-in Iris. Comes with additional 1 W LED incident illumination. Built-in 100-240 V power supply. Including 76 mm head holder

NZ.9035

GEMF stand (13)

Identical to the GEML stand but with additional 7W fluorescent gas-discharge lamp incident illumination. Including 76 mm head holder

NZ.9037





illumination

Good illumination of an object is crucial for stereo microscopy. When the correct illumination is chosen the details of the observed object becomes more distinct. Comfort and desired light intensity are the factors that determine the choice



ON -O OFF Segmentation of LED's (LE.1973) 2

Ring illuminators

The LE.1973 and LE.1974 produce a clear and intense white light, suitable for lengthy quality control applications

LE.1974 1

72 LEDs Compact mid-level ring light illumination with segmented control of illumination for all standard applications. Works through built on control buttons for segmentation and intensity

LE.1973 ²

144 LEDs ring light with high illuminance and segmented control of illumination for all kinds of demanding applications. Operates through remote control for segmentation and intensity

Cold-light illuminators

Cold-light illuminators are commonly used types of illumination. They are crucial when positionable high intensity illumination is required

LE.5207

Multifunctional dual 3 W LED adjustable light source with Gooseneck flexible. Equipped with two flexible Gooseneck arms with LED illuminator

LE.5210

The multi functional 100 Watt cold light source LE.5210 is a commonly used cold light illuminator with a 100 Watt halogen lamp. The light intensity is fully adjustable. Supplied without light guide

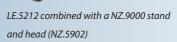
LE.5211 and LE.5211-LED

These multi-functional 150 Watt Halogen or 30 W power LED cold light sources guarantee users of the highest available light intensity. The light intensity is fully adjustable. Supplied without light guide (to be ordered separately)

LE.5212


The Euromex illumination station comes with independently controlled goosenecks, ring light and transmitted stage illuminator, making it a complete illumination solution. The base can be used as a stand-alone tabletop unit or it can be slid over a pole stand. The interchangeable 3W powerLED goosenecks allow flexible angle illumination, while the 24000 Lux ring light allows homogeneous illumination from above. The transmitted light stage illuminator (8000Lux) is designed for translucent objects







LE.5211 and LE.5211-LED



13 **a euromex**°

Mechanical stages & positioning tables

Stages can be an ideal tool for stereo microscopes when delicate positioning or heating of a specimen is needed

AE.1960 1

Positioning table allows easy and precise positioning of objects when using high magnifications. The round positioning table AE.1960, ø 20 cm is ideal for moving objects smoothly and precisely around a central point. Suitable for all free hanging stands

AE.5168-NZ 2


Heating stage with X/Y mechanical stage. Temperature range: up to 50°C. LED display for set temperature (1 degree) and measured temperature (0.1 degree). For -S and -P stands*

NZ.9505 3

Mechanical 180 x 155 mm X-Y stage with 75 x 75 mm translation and transparent glass plate. For –S and –P stands*

The stages are designed for -S and -P stands. For other models, send your request

* Supplied with new microscopes only







models & magnifications

NEXIUSZOOM 0.67X - 4.5X (HWF 10X/22MM)

MODELS	Bino	Trino	Pillar stand (-P)	Rack & pinion stand (-S)	Universal stand (-U)	Boom stand on heavy base plate (-B)	Boom stand on table clamp (-BC)	Articulated arm stand on table clamp (-A)	Articulated arm stand on heavy base plate (-AP)	Gooseneck dual LED (-PG)	Mirror LED (-M)	Weight (kg)
NZ.1902-P	•		•									5.0
NZ.1902-PG	•		•							•		5.1
NZ.1902-M	•		•									4.9
NZ.1902-S	•			•								4.9
NZ.1902-U	•				•							15.6
NZ.1902-B	•					•						22.1
NZ.1902-BC	•						•					10.5
NZ.1902-A	•							•				8.6
NZ.1902-AP	•								•			20.7
NZ.1903-P		•	•									5.2
NZ.1903-PG		•	•							•		5.3
NZ.1903-M			•									5.1
NZ.1903-S				•								5.1
NZ.1903-U					•							15.7
NZ.1903-B						•						22.2
NZ.1903-BC							•					10.6
NZ.1903-A								•				8.7
NZ.1903-AP									•			20.8

NEXIUSZOOM EVO 0.65X - 5.5X (HWF 10X/23MM)

MODELS	Bino	Trino	Pillar stand (-P)	Rack & pinion stand (-S)	Universal stand (-U)	Boom stand on base plate (-B)	Boom stand on table clamp (-BC)	Articulated arm stand on table clamp (-A)	Articulated arm stand on base plate (-AP)	Gooseneck dual LED (-PG)	Mirror LED (-M)	Weight (kg)
NZ.1702-P	•		•									5.0
NZ.1702-PG	•		•									5.1
NZ.1702-M	•		•								•	4.9
NZ.1702-S	•			•								4.9
NZ.1702-U	•				•							15.6
NZ.1702-B	•					•						22.1
NZ.1702-BC	•						•					10.5
NZ.1702-A	•											8.6
NZ.1702-AP	•								•			20.7
NZ.1703-P			•									5.2
NZ.1703-PG			•									5.3
NZ.1703-M			•									5.1
NZ.1703-S				•								5.1
NZ.1703-U		•			•							15.7
NZ.1703-B		•				•						22.2
NZ.1703-BC		•										10.6
NZ.1703-A		•						•				8.7
NZ.1703-AP									•			20.8

COMPATIBILITY TABLE AUXILIARY LENSES

MODELS	0.3x magnification	0.4x magnification	0.5x magnification	0.75x magnification	1.5x magnification	2x magnification
NZ.9000/9005			•	•	•	•
NexiusZoom-P, -M, -PG			•	•	•	•
NexiusZoom-S				•	•	
NexiusZoom-A, -AP	•	•	•	•	•	•
NexiusZoom-ESD	•	•	•	•	•	•
NexiusZoom-U, -B, -BC				•	•	•

NEXIUSZOOM ESD 0.67X - 4.5X (HWF 10X/22MM)

MODELS	Binocular	Trinocular	Pillar stand (-P)	Rack & pinion stand (-S)	Universal stand (-U)	Boom stand (-B)	Weight (kg)
NZ.1902-P-ESD			•				5.0
NZ.1902-S-ESD				•			4.9
NZ.1902-U-ESD					•		15.6
NZ.1902-B-ESD						•	22.1
NZ.1903-P-ESD		•	•				5.2
NZ.1903-S-ESD		•		•			5.1
NZ.1903-U-ESD		•			•		15.7
NZ.1903-B-ESD						•	22.2

Magnifications

NexiusZoom standard & ESD: Working distance and field of view with standard HWF 10x / 22 High Wide Field eyepieces

Zoom indication	•	lens 0.3x 87 mm		Auxiliary lens 0.4x WD 220 mm		Auxiliary lens 0.5x WD 183 mm		Auxiliary lens 0.75x WD 105 mm		tive 1x WD 110 mm	Auxiliary lens 1.5x WD 53 mm		Auxiliary lens 2x WD 34 mm	
	Total mag.	FoV in mm	Total mag.	FoV in mm	Total mag.	FoV in mm	Total mag.	FoV in mm	Total mag.	FoV in mm	Total mag.	FoV in mm	Total mag.	FoV in mm
0.67	2	109.5	2.7	82.1	3.35	65.7	5.0	43.8	6.7	32.8	10.1	21.9	13.4	16.4
0.7	2.1	104.8	2.8	78.6	3.5	62.9	5.3	41.9	7.0	31.4	10.5	21.0	14.0	15.7
0.8	2.4	91.7	3.2	68.8	4.0	55.0	6.0	36.7	8.0	27.5	12.0	18.3	16.0	13.8
1.0	3	73.3	4	55.0	5.0	44.0	7.5	29.3	10.0	22.0	15.0	14.7	20.0	11.0
1.5	4.5	48.9	6	36.7	7.5	29.3	11.3	19.6	15.0	14.7	22.5	9.8	30.0	7.3
2.0	6	36.7	8	27.5	10.0	22.0	15.0	14.7	20.0	11.0	30.0	7.3	40.0	5.5
3.0	9	24.4	12	18.3	15.0	14.7	22.5	9.8	30.0	7.3	45.0	4.9	60.0	3.7
4.0	12	18.3	16	13.8	20.0	11.0	30.0	7.3	40.0	5.5	60.0	3.7	80.0	2.8
4.5	13.5	16.3	18	12.2	22.5	9.8	33.8	6.5	45.0	4.9	67.5	3.3	90.0	2.4

NexiusZoom EVO: working distance and field of view with standard High Wide Field (HWF) 10x / 23 eyepieces

Zoom indication	Auxiliary lens 0.3x WD 287 mm		Auxiliary lens 0.4x WD 220 mm		Auxiliary lens 0.5x WD 183 mm			Auxiliary lens 0.75x WD 105 mm		Objective 1x (standard) WD 110 mm		lens 1.5x 3 mm	Auxiliary lens 2x WD 34 mm	
	Total mag.	FoV in mm	Total mag.	FoV in mm	Total mag.	FoV in mm	Total mag.	FoV in mm	Total mag.	FoV in mm	Total mag.	FoV in mm	Total mag.	FoV in mm
0.65	1.95	117.9	2.6	88.5	3.25	70.8	4.9	47.2	6.5	35.4	9.8	23.6	13.0	17.7
0.7	2.1	109.5	2.8	82.1	3.5	65.7	5.3	43.4	7.0	32.9	10.5	21.9	14.0	16.4
0.8	2.4	95.8	3.2	71.9	4.0	57.5	6.0	38.3	8.0	28.8	12.0	19.2	16.0	14.4
1.0	3	76.7	4	57.5	5.0	46.0	7.5	30.7	10.0	23.0	15.0	15.3	20.0	11.5
1.5	4.5	51.1	6	38.3	7.5	30.7	11.3	20.4	15.0	15.3	22.5	10.2	30.0	7.7
2.0	6	38.3	8	28.8	10.0	23.0	15.0	15.3	20.0	11.5	30.0	7.7	40.0	5.8
3.0	9	25.6	12	19.2	15.0	15.3	22.5	10.2	30.0	7.7	45.0	5.1	60.0	3.8
4.0	12	19.2	16	14.4	20.0	11.5	30.0	7.7	40.0	5.8	60.0	3.8	80.0	29
4.5	13.5	17.0	18	12.8	22.5	10.2	33.8	6.8	45.0	5.1	67.5	3.4	90.0	2.6
5.5	16.5	13.9	22	10.5	27.5	8.4	41.3	5.6	55.0	4.2	82.5	2.8	110	2.1

WD = working distance, OH = object height, FoV = Field of view, Total mag. = total magnification















NZ.8915

Digital Solutions

for NexiusZoom

accurate solutions for all industrial applications. Systems for computer and/or stand-alone use are available, all with calibrated measurement functions

The Euromex digital solution products offer quick and

Check product quality, save images or videos, generate reports with great ease, high speed and accuracy

This is a selection of the most popular cameras in the field

Detailed information and all models are available in our camera brochure

Digital Solutions

CMEX 5, 10 & 18 PRO

The CMEX-5 Pro, -10 Pro and -18 Pro cameras are equipped with a 5.1, 10 or 18 MP CMOS sensor with 12 bits grayscale conversion and a 24 bits color rendering. These cameras are equipped with a USB-3 data interface enabling fast frame rate and are supplied with ImageFocus Alpha software



ADVANCED CMEX USB-3, CAMERAS WITH CMOS SENSOR

Besides capturing images and videos, the software allows measurements on still and live images and annotations on captured images

Compatible with Windows 7, 8 and 10, both 32 and 64 bits configurations. A 2 GB RAM 2.8 GHz computer and 17 inch display is recommended. Also supplied with a Mac OS version.



The CMEX-5 Pro, -10 Pro and -18 Pro cameras are supplied with USB-3 cable, 30.0 and 30.5 mm adapters to use with stereo microscopes, 1mm/100 (10µm/ division) calibration slide. The CMEX-5 Pro, -10 Pro and -18 Pro are supplied with a 0.5x C-mount objective

MODELS	Sensor	Sensor size (inch)	Pixels size (μm)	Exposure time	Resolutions	Max. frames (p/sec)	Signal/Noise (db)	Dynamic (db)	Sensibility V/ lux-sec	Product number
CMEX-5 Pro	CMOS	1/2.5"	2.2 x 2.2	1 ms ~	2560 x 1922	14	39	68.0	1.76	DC.5000-PRO
				2000 ms	1270 x 960	39				
					640 x 480	100				
CMEX-10 Pro	CMOS	1/2.3"	1.67 x 1.67	1 ms ~	3584 x 2746	8	35.5	63.5	0.31	DC. 10000-PRO
				2000 ms	1792 x 1372	25				
CMEX-18 Pro	CMOS	1/2.3"	1.25 x 1.25	1 ms ~	4912 x 3684	6	42	65	1.3	DC. 18000-PRO
			2000 ms	2456 x 1842	18					
					1228 x 922	32				

Digital Solutions

VC.3034, VC.3036 & VC.3038

The Euromex HD cameras offer the perfect solution to modern microscopy where real-time images are needed. There is no longer a need for use of a computer, because the software is built into the camera and the image can be displayed on any

HDMI screen. Save high resolution images and calibrated measurements directly from the camera

onto the integrated SD card

HD CAMERAS

The cameras are equipped with high sensitive sensors for low and intense light conditions and are also suitable for coaxial illumination and machine vision applications. The real-time images generated with this camera provide excellent color rendering with frame speeds up to 60 fps

STAND-ALONE MODE

To use these cameras you do not need a computer or have any computer knowledge. Most camera settings are done automatically and therefore these cameras are very user friendly. This results in faster, more flexible and compact working conditions. Simply connect the camera to a high definition HD screen, HD TV with a HDMI input and the system is ready to go. The mouse-driven built-in software of the camera enables captured images and recorded videos (1) to be saved on the integrated SD memory card. Do you still prefer to work via your pc? No problem, just connect the USB cable and enjoy the ImageFocus image analysis software

The popular HD-Ultra and HD-Pro are two of the most popular cameras, the captured images or recorded video's can be very easily reviewed or replayed on the HD screen. Even a full range of calibrated measuring functions are included



@ euromex

VC.3038

BUILT-IN SOFTWARE FEATURES (HDMI MODE)

MODELS	HD-Autofocus VC.3034	HD-Ultra VC.3036	HD-Pro HDMI VC.3038
Image capturing	JPEG 1920x1080 pixels	JPEG 3261x1840 pixels	JEPG 1920 x1080 pixels
Video recording	ASF 1920x1080 pixels	AVI 1920x1080 pixels	ASF 1920x1080 pixels
Browse saved images	•	•	•
Browse saved videos	no	•	•
SD card storage	16 GB (max. 32 GB)	8 GB (max. 32 GB)	16 GB (max. 32 GB)
Mouse driven	•	•	•
Auto Exposure	•	•	•
Exposure time	0.06 ~ 918 ms	0.001s ~ 10 s	0.036 ~ 8000 ms
Gain	•	•	•
RGB & white balance	•	•	•
Gamma	•	•	•
Sharpness	•	•	•
Noise reduction	Standard	3D algorithm	Standard
Saturation & contrast	•	•	•
Horiz. & vert. flip	•	•	•
Grids	multi grid	cross and multi grid	User defined grid
Autofocus	•		
Compare function	•	•	•
Measurement functions	live image only	live and captured images	live and captured images
Calibration table	•	•	•
Line & free curve	•	•	•
Polygon & rectangle	•	•	•
Angle	•	•	•
Circle 3 points	•	•	•
Circle radius	•	•	•
Export function	CSV	CSV, Txt	CSV
Languages	5 ⁽⁴⁾	8 (1)	5 (2)



⁽¹⁾ English, German, Italian, French, Japanese, Korean, simplified Chinese, traditional Chinese

⁽²⁾ English, Simplified Chinese, Traditional Chinese, Korean and Thai

accessories and spare parts

HEADS & EYEPIECES

NZ.5302	NZ binocular head 0.67-4.5x without head holder
NZ.5303	NZ trinocular head 0.67-4.5x without head holder
NZ.5312	NZ EVO binocular head 0.65-5.5x without head holder
NZ.5313	NZ EVO trinocular head 0.65-5.5x without head holder
NZ.6010	Pair of HWF 10x/22 mm eyepieces
NZ.6010-C	HWF 10x/22 mm eyepiece only with crosshairs
NZ.6010-CM	HWF 10x/22 mm eyepiece only with 10/100 micrometer and crosshairs
NZ.6015	Pair of HWF 15x/16 mm eyepieces for NZ
NZ.6020	Pair of HWF 20x/12 mm eyepieces for NZ
NZ.6099	Pair of eyecups for NZ
NZ.6110	HWF 10x/22 mm eyepiece with crosshairs and 10/100 micrometer
	for NZ
NZ.6210	Pair of HWF 10x/23 mm eyepieces for NZ EVO
NZ.6210-C	HWF 10x/22 mm eyepiece only with crosshairs for NZ EVO
NZ.6210-CM	HWF 10x/22 mm eyepiece only with 10/100 micrometer and



NZ.6210-CM

AUXILIARY LENSES Additional 0.3x lens for NZ. Working distance 287 mm. Only suitable for models with pillar or boom stands Additional 0.4x lens for NZ. Working distance 220 mm. Only suitable for models with universal or boom stands Additional 0.5x lens for NZ. Working distance 183 mm.

Only suitable for models with pillar or boom stands NZ.8907 Additional 0.75x lens for NZ. Working distance 105 mm. Only suitable for models with pillar or boom stands

Additional 1.5x lens for NZ. Working distance 53 mm Additional 2.0 lens for NZ. Working distance 34 mm

NZ.8950 Protection glass window for NZ

STANDS

HEADHOLDERS

NZ.9000	Ergo pillar stand without illumination
NZ.9005	Ergo pillar stand with adjustable transmitted 3W LED illumination
NZ.9010	Ergo rack & pinion stand with incident and transmitted 3W LED
	illuminators
NZ.9015	Ergo pillar stand with incident and transmitted 3W LED illuminators
NZ.9018	Ergonomically designed pillar stand with two 3W gooseneck type
	incident LED illuminations on each side and a 3W transmitted LED
	illumination
NZ.9020	Universal one-arm stand without NZ head holder
NZ.9025	Black universal stand with table clamp without NZ head holder
NZ.9027	Black universal stand with heavy baseplate without NZ head holder
NZ.9030	Universal double-arm boom stand without NZ head holder
NZ.9032	Universal two-arm stand with table clamp without NZ head holder
NZ.9042	Stand with rotating mirror and indirect transmitted LFD illumination



Head 76 mm holder for NZ and black universal stand NZ.9025/NZ.9027 NZ.9090 NZ head holder for NZ.9020/9030/9032 pillar stands

NZ head holder with fine coarse for NZ.9020/9030/9032 pillar stands. Only available with new microscopes

STAGES

NZ.9505	Mechanical 180 x 155 mm X-Y stage with 75 x 75 mm translation and
	transparent glass plate
NZ.9524	360° rotatable round stage with built-in polarization filter for NZ
NZ.9525	360° rotatable analyzer in mount to be screwed under head of NZ
AE.1960	Round positioning table

MISCELLANEOUS

Micrometer 76 x 26 mm slide, 50 mm/500 divisions, 100 μm per division PB.5245 Lens cleaning paper, 100 sheets per pack PB.5274 Iso propyl alcohol 99%, 200 ml PB.5275 Cleaning kit: lens fluid, lint free lens tissue/paper, brush, air blower,

PB.5276 Microscope maintenance and servicing kit, 16pcs: cleaning brush, 6 pcs screwdriver set, air blower, 3 pcs Allen key 1.5, 2, 2.5 mm, lens cleaning fluid 20 ml, cleaning cloth 140 x 140 mm, 100 pcs Lens tissue sheets,

tube of maintenance grease, 10 ml bottle of oil, packed in a toolbox

Polarization kit for NZ: 360° rotatable round stage with built-in NZ.9520 polarization filter (NZ.9524) + analyzer in mount to be screwed under head (NZ.9525)

NZ.9040 Darkfield attachment for NZ

Pair object clamps for standard stage NZ.9570

NZ.9572 Adjustable GEM object clamp for P, PL and S stand of NZ

NZ.9833 C-mount adapter with 0.33x lens for 1/3 inch cameras NZ.9850 C-mount adapter with 0.5x lens for 1/2 inch cameras

NZ.9950 Standard plexi-glass object plate, opaque, with black border

NZ.9956 Pair of object stage plates (black/white) NZ.9958 Standard glass object plate, opaque

NZ.9983-R 3W LED replacement unit for NZ, incident illumination 3 W LED replacement unit for NZ, transmitted illumination NZ.9983

AE.5130 Universal SLR adapter with built-in 2x lens for standard 23.2 mm tube. Needs T2 adapter

AE.5025 T2 ring for Nikon D SLR digital camera T2 ring for Canon EOS SLR digital camera

AE.5168-NZ Heating stage for NZ microscope stage

NZ = NexiusZoom







NZ.8903

NZ.8904

NZ.8905

ILLUMINATION

LE.1974 Ring illuminator with 72 LEDs with adjustable light intensity. External power supply 110-240 Vac / 12 Vdc (50/60 Hz). With segment controller. Brightness of 20,000 Lux at 100 mm distance and color temperature of 6500 K. Mounting for stereo head with diameter from 25 to 61 mm

LE.1973 Ring illuminator with 144 LEDs with adjustable light intensity. External power supply 100-240 Vac / 12 Vdc (50/60 Hz). With segment controller. Brightness of 23,000 Lux at 100 mm distance and color temperature of 6500 K. Mounting for stereo head with diameter from 25 to 61 mm

Euromex cold light illuminator EK-1, 100 W, 110V and 230V models LE.5210

LE.5211 Euromex cold light illuminator, 150 W halogen, 110 V and 230 V models available

LE.5211-LED Euromex cold light illuminator LED, 30W high power LED

Dual arm light conductor, Gooseneck self-sustaining, 50 cm long, LE.5214 4 mm diameter core

LE.5215 Triple arm light conductor, Gooseneck elf-sustaining, 50 cm long, 4 mm diameter core

LE.5222 Focusing head suitable for focusing lens LE.5214 and LE.5215 needs LE.5224

Aspherical focusing lens for mounting in LE.5222 LE.5224

LE.5207 Multifunctional dual 3 W LED adjustable light source with Gooseneck flexible. Equipped with two flexible gooseneck arms with LED illuminator

Interchangeable high power (standard) white 6500 K light guide for LE.5260 NZ.9018/LE.5207/LE.5212, 1 pc (ill. A)

LE.5261 Interchangeable high power 365 nm flexible arm for NZ.9018/ LE.5207/LE.5212, 1 pc (ill. B)

LE.5262 Interchangeable high power 395 nm flexible arm for NZ.9018/ LE.5207/LE.5212, 1 pc (ill. C)

LE.5263 Interchangeable high power 420 nm flexible are for NZ.9018/ LE.5207/LE.5212, 1 pc (ill. D)

LE.5264 Polarization filter, screw on type for Interchangeable self-sustaining gooseneck-type guides for NZ.9018, LE.5207 or LE.5212, 1 pc











Warning:

For your own safety it is highly recommended to wear protective orange glasses when using the 365 nm gooseneck





EUROMEX MICROSCOPEN BV

is a leading manufacturer of microscopes and other optical instruments. Founded in 1966, Euromex has become a world-class supplier of biological and stereo microscopes

The corporate office is based in Arnhem, The Netherlands. A facility with a 2.000 m2 conditioned logistics warehouse, an optomechanical workshop, an R&D department and a high-level quality control department

Around the world, Euromex operates in more than 80 countries through distributors, resellers and agents. A wide variety of customers such as schools and educational and a broad range of industrial customers are using Euromex microscopes

DISCLAIMER

All information and materials contained on this website have been prepared solely for the purpose of providing general information about the products offered by Euromex Microscopen by. The content of and all information published on this website are provided in good faith as a convenience to you and may be used for information purposes only and at all times in accordance with these terms of access

Euromex Microscopen by does not warrant the completeness or accuracy of information obtained from its website and does not undertake to update or correct its content or the information and/or materials contained on it on a regular basis

Euromex Microscopen by reserves the right to make improvements and/or changes to (including the removal of) the products described or referred to on the website and to delete and/or move any such information at any time and without notice



ISO 9001:2015

The Euromex Quality System is certified according to ISO 9001:2015 and supports our pursuit of continuous improvement and our on-going commitment to provide our world-wide customers assurance of product quality

6836 BD Arnhem Esc. B - Local 9 Tel: +31 (0) 26 323 22 11 Tel: +34 (0) 937 415 609

GLOBAL HEADQUARTERS EUROPEAN SALES OFFICE

Euromex Microscopen by Euromex Microscopen Spain sl

Papenkamp 20 Carretera de Barcelona 88, Entresuelo The Netherlands 08302 Mataró, Spain info@euromex.com info@euromex.com

